## Classified for "RESTRICTED USE" in New York State under 6NYCRR Part 326

## Pollinator Protection Language Added Accepted – Label Not Reviewed

January 24, 2014

NYSDEC Pesticide Product Registration

Doc ID 537592

1009stich\_LPIstich.qxd 12/3/2013 9:08 AM Page



FIRST AID		
If swallowed:	Call a poison control center or doctor immediately for treatment advice.	
	Have person sip a glass of water if able to swallow.	
	Do not induce vomiting unless told to do so by a poison control center or doctor.	
	Do not do anything by mouth to an unconscious person.	
If in eyes:	Hold eye open and rinse slowly and gently with water for 15 to 20 minutes.	
	Remove contact lenses, if present, after the first 5 minutes, then continue rinsing eye.	
	Call a poison control center or doctor for treatment advice.	
If on skin	Take off contaminated clothing.	
or clothing:	Rinse skin immediately with plenty of water for 15 to 20 minutes.	
	Call a poison control center or doctor for treatment advice.	

### HOT LINE NUMBER

Have the product container or label with you when calling a poison control center or doctor, or going for treatment.

FOR A MEDICAL EMERGENCY INVOLVING THIS PRODUCT CALL: 1-866-944-8565.

NOTE TO PHYSICIAN: No specific antidote is available. Treat the patient symptomatically.

### PRECAUTIONARY STATEMENTS HAZARDS TO HUMANS AND DOMESTIC ANIMALS CAUTION

Harmful if swallowed, inhaled, or absorbed through skin. Causes eye irritation. Avoid contact with skin, eyes, or clothing. Avoid breathing dust or vapor. Wash thoroughly with soap and water after handling. Remove contaminated clothing and wash before reuse. Keep children or pets off treated area until spray is dry.

PERSONAL PROTECTIVE EQUIPMENT (PPE):
WPS USES: Applicators and other handlers who handle this product for any use covered by the Worker Protection Standard (40 CRF Part 170) – in general, agricultural plant uses e.g., crops, sod farms, must wear:

Long-sleeved shirt and long pants

Chemical-resistant gloves made of any waterproof material such as, barrier laminate, butyl rubber, nitrile rubber, neoprene rubber, natural

- rubber, polyethylene, polyvinylchloride (PVC) or viton.

   Protective eyewear
- Shoes plus socks





Follow manufacturer's instructions for cleaning/ maintaining personal protective equipment (PPE). If no such instructions for washables, use detergent and hot water. Keep and wash PPE separately from other laundry.

NON-WPS USES: Applicators and other handlers who handle this product for any use NOT covered by the Worker Protection Standard (40 CFR part 170) – in general, only agricultural plant uses are covered by the WPS, must wear:

- Shirt and pants
- Gloves
   Protective eyewear
- Shoes plus socks

### ENGINEERING CONTROLS STATEMENTS

When handlers use closed systems, enclosed cabs, or aircraft in a manner that meets the requirements listed in the Worker Protection Standard (WPS) for agricultural pesticides [40 CFR 170.240(d)(4-6)], the handler PPE requirements may be reduced or modified as specified in the WPS.

### **USER SAFETY RECOMMENDATIONS**

- Wash hands before eating, drinking, chewing gum, using tobacco, or using the toilet.
   Remove clothing immediately if pesticide gets inside. Then wash thoroughly and put on clean clothing.
   Remove PPE immediately after handling this product. Wash the outside of gloves before removing. As soon as possible, wash thoroughly and change into clean clothing.



### **ENVIRONMENTAL HAZARDS**

This product is highly toxic to aquatic invertebrates. Do not apply directly to water, or to areas where surface water is present or to intertidal areas below the mean high water mark. Do not contaminate water when disposing of equipment washwaters.

This product is highly toxic to bees exposed to direct treatment or residues on blooming crops or weeds. Do not apply this product or allow it to drift to blooming crops/plants or weeds if bees are foraging. This product is toxic to wildlife and highly toxic to aquatic invertebrates.

This chemical demonstrates the properties and characteristics associated with chemicals detected in groundwater. The use of this chemical in areas where soils are permeable, particularly where the water table is shallow, may result in groundwater contamination.

### PROTECTION OF POLLINATORS



APPLICATION RESTRICTIONS EXIST FOR THIS PRODUCT BECAUSE OF RISK TO BEES AND OTHER INSECT POLLINATORS. FOLLOW APPLICATION RESTRICTIONS FOUND IN THE DIRECTIONS FOR USE TO PROTECT POLLINATORS.

Look for the bee hazard icon in the Directions for Use for each application site for specific use restrictions and instructions to protect bees and other insect pollinators.

### This product can kill bees and other insect pollinators.

Bees and other insect pollinators will forage on plants when they flower, shed pollen, or produce nectar.

Cont'd. next page





- Bees and other insect pollinators can be exposed to this pesticide from:

   Direct contact during foliar applications, or contact with residues on plant surfaces after foliar applications.
- · Ingestion of residues in nectar and pollen when the pesticide is applied as a seed treatment, soil, tree injection, as well as foliar applications.

When Using This Product Take Steps To:

- Minimize exposure of this product to bees and other insect pollinators when they are foraging on pollinator attractive plants around the application site.
- Minimize drift of this product on to beehives or to off-site pollinator attractive habitat. Drift of this product onto beehives or off-site to
  pollinator attractive habitat can result in bee kills.

Information on protecting bees and other insect pollinators may be found at the Pesticide Environmental Stewardship website at: http://pesticides tewardship.org/Pollinator Protection/Pages/default.aspx.

Pesticide incidents (for example, bee kills) should immediately be reported to the state/tribal lead agency.
For contact information for your state, go to: www.aapco.org/officials.html. Pesticide incidents should also be reported to the National Pesticide Information Center at: www.npic.orst.edu or directly to EPA at: beekill@epa.gov

### **DIRECTIONS FOR USE**

It is a violation of Federal law to use this product in a manner inconsistent with its labeling.

See individual crops for specific pollinator protection application restrictions. If none exist under the specific crop, for foliar applications, follow these application directions for crops that are contracted to have pollinator services or for food/feed and commercially grown ornamentals that are attractive to pollinators:



### FOR CROPS UNDER CONTRACTED POLLINATION SERVICES

Do not apply this product while bees are foraging. Do not apply this product until flowering is complete and all petals have fallen unless the following condition has been met:

If an application must be made when managed bees are at the treatment site, the beekeeper providing the pollination services must be notified no less than 48-hours prior to the time of the planned application so that the bees can be removed, covered or otherwise protected prior to spraying.







## FOR FOOD/FEED CROPS AND COMMERCIALLY GROWN ORNAMENTALS NOT UNDER CONTRACT FOR POLLINATION SERVICES BUT ARE ATTRACTIVE TO POLLINATORS

Do not apply this product while bees are foraging. Do not apply this product until flowering is complete and all petals have fallen unless one of the following conditions is met:
• The application is made to the target site after sunset

- The application is made to the target site when temperatures are below 55 °F
- The application is made in accordance with a government-initiated public health response
  The application is made in accordance with an active state-administered apiary registry program where beekeepers are notified no less than 48-hours prior to the time of the planned application so that the bees can be removed, covered or otherwise protected prior to spraying.

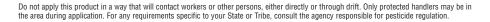
  • The application is made due to an imminent threat of significant crop loss, and a documented determination
- consistent with an IPM plan or predetermined economic threshold is met. Every effort should be made to notify beekeepers no less than 48-hours prior to the time of the planned application so that the bees can be removed, covered or otherwise protected prior to spraying.





### FOR NON-AGRICULTURAL USE SITES

Do not apply Malice® 75 WSP while bees are foraging. Do not apply Malice 75 WSP to plants that are flowering. Only apply after all flower petals have fallen off.





### **AGRICULTURAL USE REQUIREMENTS**

Use this product only in accordance with its labeling and with the Worker Protection Standard, 40 CFR Part 170. This Standard contains requirements for the protection of agricultural workers on farms, forests, nurseries, and greenhouses, and handlers of agricultural pesticides. It contains requirements for training, decontamination, notification, and emergency assistance. It also contains specific instructions and exceptions pertaining to the statements on this label about personal protective equipment (PPE) and restricted-entry interval. The requirements in this box only apply to the uses of this product that are covered by the Worker Protection Standard.

Do not enter or allow worker entry into treated areas during the restricted entry interval (REI) of 12 hours.

Exception: If the product is applied by drenching, the Worker Protection Standard, under certain circumstances, allows workers to enter the

treated area if there will be no contact with anything that has been treated.

PPE required for early entry to treated areas that is permitted under the Worker Protection Standard and that involves contact with anything

that has been treated, such as plants, soil, or water, is:

- Coveralls
- Chemical-resistant gloves made of any waterproof material such as, barrier laminate, butyl rubber, nitrile rubber, neoprene rubber, natural rubber, polyethylene, polyvinylchloride (PVC) or viton
- Protective eyewear
   Shoes plus socks

### **NON-AGRICULTURAL USE REQUIREMENTS**

The requirements in this box apply to uses of this product that are NOT within the scope of the Worker Protection Standard for agricultural pesticides (40 CFR part 170). The WPS applies when this product is used to produce agricultural plants on farms, forests, nurseries and

Keep children and pets off treated areas until dry.





### **RUNOFF MANAGEMENT**

Do not cultivate within 10 feet of the aquatic areas to allow growth of vegetative filter strip. When used on erodible soils, best management practices for minimizing runoff should be employed. Consult your local Natural Resources Conservation Service for recommendations in your use area.

### **ENDANGERED SPECIES NOTICE**

Under the Endangered Species Act, it is a Federal Offense to use any pesticide in a manner that results in the death of a member of an endangered species. Consult your local county bulletin, County Extension Agent, or Pesticide State Lead Agency for information concerning endangered species in your area.

### RESISTANCE MANAGEMENT

Some insects are known to develop resistance to insecticides after repeated use. As with any insecticide, the use of this product should conform to resistance management strategies established for the use area.

This product contains a Group 4A insecticide called imidacloprid. Insect biotypes with acquired or inherent tolerance to Group 4A products may eventually dominate the insect population if Group 4A products are used repeatedly as the predominant method of control for targeted species. This may eventually result in partial or total loss of control of those species by this product and to other Group 4A products.

The active ingredient in this product is a member of the neonicotinoid chemical group. Avoid using a block of more than three consecutive applications of this product and/or other Group 4A products having the same or similar mode of action. Following a neonicotinoid block of treatments, Loveland Products, Inc. (LP1) strongly encourages the rotation to a block of applications with effective products of a different mode before using additional applications of neonicotinoid products. Using a block rotation or windowed approach, along with other IPM practices, is considered an effective use strategy for preventing or delaying an insect pest's ability to develop resistance to this class of chemistry.

Foliar applications of this product or other Group 4A products from the neonicotinoid chemical class should not be used on crops previously treated with a long-residual, soil-applied products from the neonicotinoid chemical class.

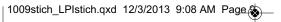
Other Group 4A, neonicotinoid products used as foliar treatments include: Actara®, Assail®, Calypso®, Centric®, Intruder®, Leverage®,

Other Group 4A, neonicotinoid products used as foliar treatments include: Actara®, Assail®, Calypso®, Centric®, Intruder®, Leverage® Provado®, and Trimax™. Other 4A Group neonicotinoid products used as soil treatment include: Admire® and Platinum®.

Contact your local extension specialist, certified crop advisor and/or product manufacturer for additional insect resistance management recommendations. Also, for more information on Insect Resistance Management (IRM), visit the Insecticide Resistance Action Committee (IRAC) on the web at http://irac-online.org/.







## **CROP USE LABEL**

PRODUCT PACKAGED IN WSP

OBSERVE THE FOLLOWING PRECAUTIONS WHEN MIXING AND APPLYING IN THE VICINITY OF AQUATIC AREAS SUCH AS LAKES, RESERVOIRS, PERMANENT STREAMS, MARSHES OR NATURAL PONDS, ESTUARIES AND COMMERCIAL FISH FARM PONDS.

The interaction of many equipment and weather related factors determine the potential for spray drift. The applicator is responsible for considering all of these factors when making application decisions. Avoiding spray drift is the responsibility of the applicator.

### Mixing and Loading Requirements

To avoid potential contamination of groundwater, the use of a properly designed and maintained containment pad for mixing and loading of any pesticide into application equipment is recommended. If containment pad is not used, maintain a minimum distance of 25 feet between mixing and loading areas and potential surface to groundwater conduits such as field sumps, uncased well heads, sinkholes, or field drains.

Mount spray boom on the aircraft so as to minimize the drift caused by wing tip vortices. The minimum practical boom length should be used, and must not exceed 75% of the wing span or rotor diameter.

### Importance of Droplet Size

An important factor influencing drift is droplet size. Small droplets (<150 to 200 microns) drift to a greater extent than large droplets. Within typical equipment specifications, applications should be made to deliver the largest droplet spectrum that provides sufficient control and coverage. Formation of very small droplets may be minimized by appropriate nozzle selection, by orienting nozzles away from the air stream as much as possible and by avoiding excessive spray boom pressure.

Release spray at the lowest possible height consistent with good pest control and flight safety. Do not apply more than 10 feet above the crop canopy.

### Wind Speed Restrictions

Drift potential increases at wind speeds of less than 3 mph (due to inversion potential) or more than 10 mph. However, many factors, including droplet size, canopy and equipment specifications determine drift potential at any given wind speed. Do not apply when winds are greater than 15 mph and avoid gusty and windless conditions. Risk of exposure to sensitive aquatic areas can be reduced by avoiding applications when wind direction is toward the aquatic area.





Because the potential for spray drift is high during temperature inversions, do NOT make aerial or ground applications during temperature inversions. Temperature inversions restrict vertical air mixing, which causes small suspended droplets to remain close to the ground and move laterally in a concentrated cloud. Temperature inversions are characterized by increasing temperature with altitude and are common on nights with limited cloud cover and light to no wind. They begin to form as the sun sets and often continue into the morning. Their presence can be indicated by ground fog; however if fog is not present, inversions can also be identified by the movement of smoke from a ground source. Smoke that layers and moves laterally in a concentrated cloud (under low wind conditions) indicates an inversion, while smoke that moves upward and rapidly dissipates indicates good vertical mixing.

Airblast (Air Assist) Specific Instructions for Tree Crops and Vineyards
Airblast sprayers carry droplets into the canopy of trees/vines via a radially, or laterally directed air stream. The following specific drift management practices should be followed:

- Adjust deflectors and aiming devices so that spray is only directed into the canopy;
  Block off upward pointed nozzles when there is no overhanging canopy;
- Use only enough air volume to penetrate the canopy and provide good coverage;
- Do not allow the spray to go beyond the edge of the cultivated area (i.e. turn off sprayer when turning at end rows);
   Only spray inward, toward the orchard or vineyard, for applications to the outside rows.

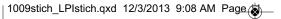
No-Spray Zone Requirements for Foliar Applications
Do not apply by ground within 25 feet, or by air within 150 feet of lakes, reservoirs, rivers, permanent streams, marshes or natural ponds, estuaries and commercial fish farm ponds.

### RESTRICTIONS

- $\bullet$  D0 N0T apply this product through any type of irrigation system.
- DO NOT apply by air except for uses permitting aerial application in the "TREE, BRUSH AND VINE CROPS" section.
   DO NOT graze treated areas or use clippings from treated areas for feed or forage.
- DO NOT apply this product to soils that are waterlogged or saturated and avoid runoff or puddling of irrigation water following application.
- . Keep children and pets off treated areas until dry.
- DO NOT allow leechate to run out for the first 10 days after application or reduced efficacy may result.
- Regardless of formulation or method of application, apply no more than 0.5 pounds active ingredient imidacloprid per acre per year, including seed treatment, soil, and foliar uses, unless specified within a crop-specific application section for a given crop.







### **APPLICATION INSTRUCTIONS**

Apply as a directed or broadcast foliar spray using adequate spray volumes, properly calibrated application equipment and spray adjuvant (if necessary) to obtain thorough coverage. Thorough coverage of the foliage (without runoff) is necessary. Loss of insect control or delay in onset of activity may result if there is not adequate coverage and retention of this product on leaves and fruit. Except where otherwise specified, this product may be applied using properly calibrated ground and/or aerial application equipment using a minimum spray volume of 10.0 gallons per acre by ground application and 5.0 gallons per acre through aerial equipment.

Unless allowed under state-specific 24(c) labeling, do not use this product on crops grown for production of true seed intended for private or commercial planting. Your Cooperative Extension Service, PCAs, consultants or local LPI representatives can provide additional information on this product's uses with these crops.

### Mixing Instructions

- Add a portion of the required amount of water to the spray tank and begin agitation.
- Add the specified amount of this product.
- Fill the tank with the remaining water needed, being sure to maintain sufficient agitation during both mixing and application.
   If tank mixing this product with other pesticides and/or fertilizer solutions, please refer to the Compatibility Testing Instructions below.
- If tank mixing this product with other pesticides and/or fertilizer solutions, please refer to the Compatibility Testing Instructions below.
   When tank mixing this product with other pesticides, prepare the tank mixture as specified above and follow the Mixing Order below.

### Mixing Order

Add this product first and allow the PVA packets to dissolve. Add any other wettable powders or wettable granules, flowables (suspension concentrates) second, and emulsifiable concentrates last. Maintain agitation as each component is added and do not add an additional component until the previous one is thoroughly mixed. A fertilizer pesticide compatibility agent may be needed if a fertilizer solution is added to the mix. To ensure uniformity of the spray mixture, be sure to maintain constant agitation during both mixing and application.

### Compatibility Testing Instructions

Do not use PVA packets in a tank-mix with products that contain boron or release free chlorine. The resultant reaction of PVA and boron or free chlorine is a plastic that is not soluble in water or solvents. For further information, contact your local LPI representative.

Conduct the following test for compatibility of the intended tank mixture before adding this product to the spray or mix tank:

- 1. In a pint or quart jar, add proportionate amounts of each ingredient in the appropriate order.
- 2. Cap and shake for 5 minutes.
- 3. Let set for 5 minutes.
- 4. Observe the jar for signs indicating an incompatible mixture that should not be used such as poor mixing or the formation of precipitates that do not readily re-disperse.





Rotational Crops
As soon as practical following the last application, treated areas may be replanted with any crop specified on an imidacloprid label, or any crop for which a tolerance exists for the active ingredient. For crops not listed on an imidacloprid label, or for crops for which no tolerances for the active ingredient have been established, a 12-month plant-back interval must be observed.

Cover crops for soil building or erosion control may be planted at any time, but do not graze or harvest for food or feed.

All crops on this label plus the following crops not on this label: barley, canola, corn (field, sweet and pop), rapeseed, sorghum, sugar beet and wheat.

### 30-Day Plant-back:

Cereals (including buckwheat, millet, oats, rice, rye and triticale), soybeans and safflower

### 10-Month Plant-back:

Onion and bulb vegetables

### 12-Month Plant-back:

Application Instructions

All other crops

### FIELD CROPS

Apply as a broadcast or directed foliar spray to infested area as pest populations begin to build. Thorough uniform coverage using the rates below is necessary to achieve optimum control. To improve coverage, a spray adjuvant may be used. This product may not knockdown heavy or established insect infestations; scout fields and make two applications if necessary to achieve control. For knockdown of pests or for improved control of other pests, this product may be tank mixed with other insecticides as listed below.





13

## COTTON Restrictions

- DO NOT graze treated fields after any application of this product
   Pre-Harvest Interval (PHI): 14 days
   Minimum interval between applications: 7 days
   Maximum of this product allowed per year: 6.5 ounces/A (0.31 lb. a.i./A)

Pests Controlled	Application Rate (Oz/A)
Banded-winged whitefly	0.7 to 1.3

Banded-winged whitefly Bollworm/Budworm (ovicidal effect) Cotton aphid

Cotton fleahopper Green stink bug Plant bugs (excludes *Lygus hesparus*)

1.0 to 1.3

Flaint bugs (excludes Lygus inesparus)
Southern Green stink bug
Lygus bug (Lygus Hesperus)†
Whiteflies (other than banded winged whitefly)†
† Suppression only.

### **Tank Mix Instructions**

- For Early-Season Control of Thrips:

   Mix 0.7 to 1.0 oz./A of this product with 1.6 to 3.2 oz./A of Bidrin® 8.

  For Mid- to Late-Season Control of Cotton Leafperforator, Grasshoppers, Plant Bugs, Saltmarsh Catepillar and Stink Bugs (Including Brown Stink

Bug):

• Mix 0.7 to 1.0 oz. of this product with 4.0 to 8.0 oz. of Bidrin® 8 per acre.

Be sure to refer to the Bidrin® 8 label for specific use instructions and to observe the most conservative use directions and restrictions from both labels.





## POTATO Restrictions

- Pre-Harvest Interval (PHI): 7 days
  Minimum interval between applications: 7 days
  Maximum of this product allowed per crop year: 4.0 oz./A (0.19 lb. a.i./A)

Pests Controlled	Application Rate (Oz/A)	
Aphids	1.0	
Colorado potato beetle		
Flea beetles		
Leafhoppers		
Psyllids		

### TOBACCO



- Pre-Harvest Interval (PHI): 14 days
   Minimum interval between applications: 7 days
   Maximum of this product allowed per crop year: 6.0 oz/A (0.28 lb. a.i./A)

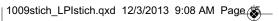
Pests Controlled	Application Rate (Oz/A)
Aphids	0.5 to 1.1
Flea beetles	1.1
Jananese heetle	

### **VEGETABLE and SMALL FRUIT CROPS**

Application Instructions
Apply as a broadcast or directed foliar spray to infested area as pest populations begin to build. Thorough uniform coverage using the rates below is necessary to achieve insect control. To improve coverage, a spray adjuvant may be used. This product may not knockdown heavy or established insect infestations; scout fields and make two applications if necessary to achieve control. For knockdown of pests or for improved control of other pests, this product may be tank mixed with other insecticides as recommended below.







FRUITING VEGETABLES
Crop Group 8 plus Okra including: Eggplant, Ground Cherry, Okra, Pepper (including bell, chili, cooking, pimento and sweet), Tomato, Pepinos, Tomatillo

- Notifications
  NOT for use on crops grown for seed unless allowed by state-specific 24(c) labeling.
  Pre-Harvest Interval (PHI): 0 days
  Minimum interval between applications: 5 days
  Maximum of this product allowed per crop season: 5.0 oz./A (0.23 lb. a.i./A)

Pests Controlled	Application Rate (Oz/ A)	Application Instructions
Aphids	1.0	For insect control, good coverage of foliage and fruit is necessary. Incorporate
Colorado potato beetle		applications of this product into a full-season program that uses effective products from
Leafhoppers		multiple classes of chemistry and different modes of action in a blocked or windowed
Whiteflies		approach. For additional information, please contact your LPI representative, extension
		specialist or crop advisor.
Pepper weevil	1.6	Apply the rate of this product using ground equipment only. Time applications prior
(Penner only)		to a damaging population becoming established



- Restrictions
  Pre-Harvest Interval (PHI): 7 days
  Minimum interval between applications: 14 days
  Maximum of this product allowed per crop year: 10.7 oz./A (0.5 lb. a.i./A)

Pests Controlled	Application Rate (Oz/A)	
Aphids	1.1 to 2.7	
Leafhoppers		

### **HEAD and STEM BRASSICA VEGETABLES**

Crop Group 5 including: Broccoli, Broccoli raab (rapini), Brussels sprouts, Cabbage, Cauliflower, Cavalo broccoli, Chinese (gai lon) broccoli, Chinese (bok choy) cabbage, Chinese (napa) cabbage, Chinese mustard (gai choy) cabbage, Collards, Kale, Kohlrabi, Mizuna, Mustard greens, Mustard spinach, Rage greens, Turnip (tops or leaves)





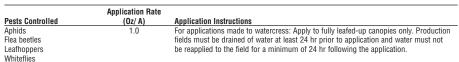
### LEAFY VEGETABLES

Crop Group 4 including: Amaranth (leafy amaranth, Chinese spinach, tampala), Arugula (roquette), Chervil, Chrysanthemum (edible leaved and garland), Cilantro, Corn salad, Cress (garden), Cress (upland, yellow rocket, winter cress), Dandelion, Dock (sorrel), Endive (escarole), Lettuce (head and leaf), Orach, Parsley, Purslane (garden and winter), Radicchio (red chickory), Spinach (including New Zealand and vine (Malabar spinach, Indian spinach)), Watercress (commercial production only – Applications must not be made to native cress growing in streams or other bodies of water), Watercress (upland)

### Restrictions

- NOT for use in California unless otherwise directed by state-specific 24(c) labeling.

- Pre-Harvest Interval (PHI): 7 days
   Minimum interval between applications: 5 days
   Maximum of this product allowed per crop season: 5.0 oz./A (0.23 lb. a.i./A)
- NOT for use on crops grown for seed unless allowed by state-specific 24(c) labeling.





### LEGUME VEGETABLES

Crops of Grop Group 6 (except soybean, dry) including:
Edible Podded and Succulent Shelled Pea and Bean and Dried Shelled Pea and Bean

Bean (Lupinis spp. includes grain lupin, sweet lupin, white lupin, and white sweet lupin)
Bean (Phaseolus spp. includes field bean, kidney bean, lima bean, navy bean, pinto bean, runner bean, snap bean, tepary bean, wax bean) Bean (Vigna spp. includes need bean, knine) bean, linia bean, havy bean, pinto bean, tunier bean, snap bean, tepary bean, wax bean, blackeyed pea, catjang, Chinese longbean, cowpea, Crowder pea, moth bean, mung bean, rice bean, Southern pea, urd bean, yardlong bean)

Pea (Pisum spp. includes dwarf pea, edible pea, edible-pod pea, English pea, field pea, garden pea, green pea, snow pea, sugar snap pea)

Other Beans and Peas: Broad bean (fava), chickpea (garbanzo bean), Guar, Jackbean, Lablab bean, hyacinth bean, lentil, pigeon pea, soybean

(immature seed), sword bean

- ullet NOT for use on crops grown for seed unless allowed by state-specific 24(c) labeling.
- Pre-Harvest Interval (PHI): 7 days

Cont'd. next page



17

- Legume Vegetables cont'd.:
   Minimum interval between applications: 7 days
- Maximum of this product allowed per year: 2.8 oz./A (0.13 lb. a.i./A)

Pests Controlled	Application Rate (Oz/A)	
Aphids	0.9	
Leafhoppers		
Whiteflies		

ROOT, TUBEROUS and CORM VEGETABLES

Crop Group 1 (except sugarbeet) including: Arracacha, Arrowroot, Artichoke (Chinese and Jerusalem), Beet (garden)<sup>†</sup>, Burdock (edible)<sup>†</sup>, Canna (edible, Queensland arrowroot), carrot<sup>†</sup>, Cassava (bitter and sweet)<sup>†</sup>, Celeriac<sup>†</sup>, Chayote (root), Chervil (turnip-rooted)<sup>†</sup>, Chickory<sup>†</sup>, Chufa, Dasheen (taro)<sup>†</sup>, Ginger, Ginseng, Horseradish, Leren, Parsley (turnip-rooted), Parsnip<sup>†</sup>, Radish<sup>†</sup>, Oriental radish (diakon)<sup>†</sup>, Rutabaga<sup>†</sup>, Salsify (black)<sup>†</sup>, Salsify (oyster plant), Salsify (Spanish), Skirret, Sweet potato<sup>†</sup>, Tanier (cocoyam)<sup>†</sup>, Tumeric, Turnip<sup>†</sup>, Yam bean (jicama, manioc pea),

Yam (true)†
† Tops or green from these crops may be utilized for food of feed.
For applications on Potato, refer to the Field Crops section.

- For applications on Potato, refer to the Field Crops Section.

  Restrictions

  NOT for use on crops grown for seed unless allowed by state-specific 24(c) labeling.

  Pre-Harvest Interval (PHI): 7 days

  Minimum interval between applications: 5 days

  Maximum of this product allowed per crop season: Radish: 0.9 oz./A (0.044 lb. a.i./A)

  All other crops: 2.8 oz./A (0.13 lb. a.i./A)

  Maximum number of applications of this product per crop season: Radish: 1

  All other crops: 3

Application Rate (Oz/A) Pests Controlled Aphids Flea beetles Leafhoppers Whiteflies





18

### STRAWBERRY

### Restrictions

- Pre-Harvest Interval (PHI): 7 days
- Minimum interval between applications: 5 days
   Maximum of this product allowed per crop season: 3.0 oz./A (0.14 lb. a.i./A)
- DO NOT apply during bloom or within 10 days prior to bloom or when bees are foraging.

Pests Controlled	Application Rate (Oz/A)	
Aphids	1.0	
Spittlebugs		
Whiteflies		

### TREE, BUSH and VINE CROPS

Apply as a broadcast or directed foliar spray to infested area as pest populations begin to build. Thorough uniform coverage using the rates below is necessary to achieve optimum control. To improve coverage, a spray adjuvant may be used. This product may not knockdown heavy or established insect infestations; scout fields and make two applications if necessary to achieve control. For knockdown of pests or for improved control of other pests, this product may be tank mixed with other insecticides as listed below.

Applying this product aerially may result in slower activity and reduced control relative to results from ground application.

For tree and vine crops, application rates are based on full-size, mature trees or vines.

### **BUSH BERRY**

Crop Subgroup 13 including: Blueberry, Currant, Elderberry, Gooseberry, Huckleberry, Juneberry, Lingonberry, Salal

- Restrictions
   Pre-Harvest Interval (PHI): 3 days

- Minimum interval (PHI): 3 days
  Maximum of this product allowed per year: 10.7 oz./A (0.5 lb. a.i./A)
  Maximum number of applications of this product per year: 5
  Maximum application volume (water): 20.0 GPA ground; 5.0 GPA aerial

  DO NOT apply during bloom or within 10 days prior to bloom or when bees are foraging.

Cont'd. next page



## 1009stich\_LPIstich.qxd 12/3/2013 9:08 AM Page

		19
Bush Berry cont'd.:		
Pests Controlled	Application Rate (Oz/A)	
Aphids	0.8 to 1.1	
Leafhoppers/Sharpshooters		
Blueberry maggot	1.6 to 2.1	
Japanese beetles (adults)		
Thrips		

CITRUS
Crop Group 10 including: Calamondin, Citrus citron, Citrus hybrids (includes chironja, tangelo and tangor), Grapefruit, Kumquat, Lemon, Lime, Mandarin (tangerine), Pummelo, Orange (sweet and sour), Tangelo, Satsuma mandarin, and other cultivars and/or hybrids of these crops Restrictions

• Pre-Harvest Interval (PHI): 0 days

• Minimum interval between applications: 10 days

• Maximum of this product allowed per year: 10.7 oz./A (0.5 lb. a.i./A)

• DO NOT apply during bloom or within 10 days prior to bloom or when bees are foraging.

	Application Rate	
Pests Controlled	(Oz/A)	Application Instructions
Aphids	2.7 to 5.3	Scales: Time applications to the crawler stage and treat each generation.
Asian citrus psyllid	(depending on	
Black fly	tree size, target	
Leafhoppers /	pest and	
Sharpshooters	infestation	
Leafminers	pressure)	
Mealybugs	. ,	
Scales		
Whiteflies		
Thrips†	2.7 to 5.3	

<sup>†</sup> Suppression only.





GRAPE
Including American bunch grape, Muscadine grape and Vinifera grape
Restrictions

• Pre-Harvest Interval (PHI): 0 days

• Minimum interval between applications: 14 days

• Maximum of this product allowed per year: 2.0 oz./A (0.1 lb. a.i./A)

	Application Rate	
Pests Controlled	(Oz/ A)	Application Instructions
Leafhoppers /	0.8 to 1.0	
Sharpshooters		
Mealybugs		
Grapeleaf skeletonizer	1.0	Ground applications that provide thorough coverage of foliage should control grapeleaf
		skeletonizer. Aerial applications may provide suppression.



### H0P

- HUP
  Restrictions
  Pre-Harvest Interval (PHI): 28 days
  Minimum interval between applications: 21 days
  Maximum of this product allowed per year: 6.4 oz./A (0.3 lb. a.i./A)

Pests Controlled	Application Rate (Oz/A)
Aphids	2.1

## PECAN Restrictions

- NOT for use in California unless otherwise directed by state-specific 24(c) labeling.
  DO NOT apply after shuck split.
  Minimum interval between applications: 10 days
  Maximum of this product allowed per year: 7.5 oz./A (0.35 lb. a.i./A)

Cont'd. next page



	2
Pecan cont'd.:	
Pests Controlled	Application Rate (Oz/A)
Aphids (use higher listed rate for Black pecan aphid)	0.9 to 1.9
Phylloxera	
Spittlebugs	

POME FRUIT
Crop Group 11 including: Apple, Crabapple, Loquat, Mayhaw, Pear (including Oriental pear), Quince Restrictions
• Pre-Harvest Interval (PHI): 7 days
• Minimum interval between applications: 10 days
• Maximum of this product allowed per year: 10.7 oz./A (0.5 lb. a.i./A)
• DO NOT apply during bloom or within 10 days prior to bloom or when bees are foraging.

Pests Controlled	Application Rate (Oz/A)	Application Instructions
Leafhoppers	1.2 to 2.1	Apply low listed rate for low to moderate populations of white apple leafhoppers and high listed rate for high populations or for other leafhopper species. Apply this product while most leafhoppers are in the nymphal stage.
Aphids (except woolly apple aphid) Leafminers San Jose scale	2.1	Leafminer — To control first generation leafminer, apply as soon as pollination is complete and bees are removed from the orchard. Greatest control will result from the earliest possible application. For second and succeeding generations of leafminer, optimal control is obtained from applications made early in the adult flight against egg and early instar larvae. A second application may be required 10 days later if severe pressure continues or if generations are overlapping. A single application may result in suppression only. This product will not control late instar larvae. Rosy apple aphid — apply prior to leafrolling caused by rosy apple aphid. San Jose scale — time applications to the crawler stage. Treat each generation.
PEAR ONLY: Mealybugs Pear psylla	5.3	Mealybugs – apply maximum gallonage for tree with ground equipment. Ensure good spray coverage of the trunk and scaffolding limbs or other resting sites of mealybugs.





STONE FRUIT
Crop Group 12 including: Apricot, Cherry (including sweet and tart), Nectarine, Peach, Plum (including Chickasaw, Damson and Japanese), Plumcot, Prune (fresh and dried)

• DO NOT apply during bloom or within 10 days prior to bloom or when bees are foraging.

### Apricot, Nectarine, Peach:

- Restrictions
   Pre-Harvest Interval (PHI): 0 days

- Minimum interval between applications: 7 days
   Maximum of this product allowed per year: 6.4 oz./A (0.3 lb. a.i./A)
   Minimum application volume (water): 50 GPA ground application; 25 GPA aerial application

## Cherries, Plums, Plumcot, Prunes: Restrictions

# Pre-Harvest Interval (PHI): 7 days Minimum interval between applications: 10 days Maximum of this product allowed per year: 10.7 oz./A (0.5 lb. a.i./A) Minimum application volume (water): 50 GPA – ground application; 25 GPA – aerial application

Application Rate (Oz/A)
1.1 to 2.1

Pests Controlled
Aphids
Green June beetle
Japanese beetle
Leafhoppers/Sharpshooters
Plant bugs
Pose obster

Rose chafer San Jose scale

Out 0000 00010		
Cherry fruit fly (maggot of Eastern and Western)	1.6 to 2.1	
Plum curculio†	2.1	
Stink hune†		

† Suppression only.







TROPICAL FRUIT
Including: Acerola, Avocado, Black sapote, Canistel, Feijoa, Jaboticaba, Guava, Longan, Lychee, Mamey sapote, Mango, Papaya, Passionfruit, Pulasan, Rambutan, Sapodilla, Spanish lime, Star apple, Starfruit, Wax jambu

- Restrictions
   Pre-Harvest Interval (PHI): 7 days

- Minimum interval between applications: 10 days
  Maximum of this product allowed per year: 10.7 oz./A (0.5 lb. a.i./A)
  DO NOT apply during bloom or within 10 days prior to bloom or when bees are foraging.

Pests Controlled	Application Rate (Oz/A)	
Aphids	2.1	
Leafhoppers/Sharpshooters		
Thrips		
Whiteflies		

Scales†
† Suppression only.

### **OTHER SITES**

Application Instructions Apply as a broadcast or directed foliar spray to infested area as pest populations begin to build. Thorough uniform coverage using the rates below is necessary to achieve optimum control. To improve coverage, a spray adjuvant may be used. This product may not knockdown heavy or established insect infestations; scout fields and make two applications if necessary to achieve control. For knockdown of pests or for improved control of other pests, this product may be tank mixed with other insecticides as listed below.

### POPLAR/COTTONWOOD

Includes members of the genus *Populus* grown for pulp or timber

- NOT for use in California unless otherwise directed by state-specific 24(c) labeling.

  Minimum interval between applications: 10 days

  Maximum of this product allowed per year: 10.7 oz./A (0.5 lb. a.i./A)

  DO NOT apply during bloom or within 10 days prior to bloom or when bees are foraging.

Pests Controlled	Application Rate (Oz/A)	
Aphids	1.1 to 2.1	
Leaf beetles		





### CHRISTMAS TREE

### Restrictions

- Minimum interval between applications: 7 days
   Maximum of this product allowed per year: 10.7 oz./A (0.5 lb. a.i./A)

	Application Rate	
Pests Controlled	(Oz/ A)	Application Instructions
Aphids	1.1 to 2.1	Gall-forming adelgids – time applications to coincide with full bud-swell or first bud-break
Adelgids		of earliest bud-breaking trees. Once galls form, spraying will be ineffective.
Sawflies		

### **TURF AND ORNAMENTALS** FOR PRODUCT PACKAGED IN WSP

### MIXING AND APPLICATION INSTRUCTIONS

Inside each foil pouch is a clear, water-soluble inner packet containing this product. To prepare a solution, remove the outer foil pouch and drop the required number of unopened clear water-soluble packets into the spray tank while filling with water to the desired level. Be sure to agitate while mixing and depending on the amount of agitation and the water temperature, the packets should completely dissolve within a few minutes of being added to the water. Note that cooler water temperatures increase the time needed for the inner packet to completely dissolve.

### **Mixing Restrictions:**

- Mixing Restrictions:

   DO NDT allow packets to become wet prior to adding to the tank.

   DO NDT handle the clean inner packets with wet hands or wet gloves.

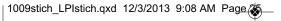
   DO NDT use this product in a tank-mix with products that contain Boron or release free chlorine. Combining these products will result in a plastic that is not soluble in water or solvents (such as diesel oils, kerosene, gasoline or alcohol). Chlorinated water may be used.

   Because the water-soluble packets are not soluble in petroleum-based liquids, do NOT attempt to use this product's water-soluble packets directly in diesel oils or summer spray type oils such as those used in ULV or LV applications.
- DO NOT allow this product to contact plants in bloom if bees are foraging in the treatment area.

Rough handling of the packets may cause breakage. Reseal outer carton to protect remaining packets.







Tank Mixes: This product has been found to be compatible with commonly used liquid fertilizers, fungicides and insecticides. If this product is not known to be compatible with your particular tank mix partners, check compatibility using the correct proportion of products in the following

- 1) Add proportionate amount of each ingredient in the appropriate order to a pint or a quart jar; 2) Cap and shake for 5 minutes;
- 3) Let set for 5 minutes.

Do not use if poor mixing or formation of precipitates that do not readily re-disperse indicates an incompatible mixture. For further information, contact your local LPI representative

Mixing Instructions: The enclosed packets containing this product are water-soluble and will completely dissolve in water. The proper mixing procedure for this product alone or in tank mix combinations with other pesticides is:

1. Fill the spray tank 1/4 to 1/3 full with clean water.

- While recirculating and with the agitator running, add the required number of unopened packets of this product. The packets should completely dissolve in 5 to 10 minutes; allow sufficient time for thorough mixing. Continue to fill spray tank with water until 1/2 full.

- If applicable, add remaining tank mix components in the following order: wettable powders, flowables, and emulsifiable concentrates. Ensure good agitation as each component is added. Do not add a tank mix component until the previous component is thoroughly mixed.

  6. Fill spray tank to desired level and maintain constant agitation to ensure uniformity of spray mixture.

### **TURFGRASS**

This product will control listed soil-inhabiting pests in grassy areas on home lawns, business and office complexes, shopping complexes, multifamily residential complexes, golf courses, airports, cemeteries, parks, playgrounds, athletic fields and sod farms. The need for an application can be based on historical monitoring of the site, previous records or experiences, current season adult trapping or other methods. Applications may be made preceding the egg laying activity of the target pests and high levels of control may be achieved when applications are made proceeding or during the egg laying period. For insect control, make applications prior to egg hatch of the target pests, followed by sufficient irrigation or rainfall to move the active ingredient through the thatch.

### Use Restrictions:

- DO NOT exceed a total of 8.6 oz. (0.4 lb of active ingredient) per acre per year.
- DO NOT make when grassy areas are waterlogged or the soil is saturated with water because adequate distribution of the active ingredient cannot be achieved when these conditions exist.
- The treated grassy area must be in such a condition that the rainfall or irrigation will penetrate vertically in the soil profile.
- DO NOT mow treated areas until after sufficient rainfall or irrigation has occurred in order to maintain the uniformity of the application.





- DO NOT apply this product in a way that will contact people or pets.
   DO NOT allow children or pets to enter treated areas until sprays have dried.

Apply this product in sufficient water to provide adequate distribution in the treated area. Use of accurately calibrated equipment normally used for soil application of insecticides is required. Use equipment that will produce a uniform, coarse droplet spray, using a low pressure setting to eliminate off-target drift. Check calibration periodically to ensure that equipment is working properly.

1 631	Application flate	opecine manuciona
Larvae of:	1.6 oz (1 packet)/	Grubs, European Crane Fly, billbugs and annual bluegrass weevil: For best
Annual bluegrass weevil	8250 to 11,000	results make applications prior to egg hatch of the target pest.
Asiatic garden beetle	sq ft	Chinchbugs: Make applications prior to the hatching of the first instar nymphs.
Billbugs		Mole Crickets: Make applications prior to or during the peak egg hatching period
Black turfgrass ataenius		When adults or large nymphs are present and actively tunneling, accompany this
Cutworms <sup>†</sup>		product with a remedial insecticide.
European Chafer		For insect control, the active ingredient must be moved through the thatch
European Crane Fly		by irrigation or rainfall occurring within 24 hr after application.
Green June beetle		
Japanese beetle		
Northern masked chafer		
Oriental beetle		
Phyllophaga spp.		
Southern masked chafer		
Chinchbugs <sup>†</sup>	1.6 oz (1 packet)/8250	
Mole Crickets	sq ft	

### ORNAMENTALS, GROUNDCOVERS AND INTERIOR PLANTSCAPES

This product is a systemic insecticide that may be applied to ornamentals, groundcovers and interior plantscapes in and around industrial and commercial buildings and residential areas. The insecticide is translocated upward into the plant system and for best results must be placed where the growing portions of the target plant can absorb the active ingredient. When applicable, adding a fertilizer containing nitrogen into the spray solution may enhance plant uptake of this product.





### Use Restriction

- Applications must not exceed a total of 8.6.oz. (0.4 lb of active ingredient) per acres per year.
- DO NOT apply this product by any application method, to linden, basswood or other Tillia species in the State of Oregon.

### **Ant Management Programs:**

This product may be used to limit the honeydew available as a food source for ant populations when controlling aphids, scale insects, mealy bugs and other sucking pests on ornamentals. Applications of this product may be supplemented with bait traps, residual sprays and other methods to further reduce the unwanted ant population.

### Insect Resistance:

Some insects are known to develop resistance to insecticides after repeated use. As with any insecticide, the use of this product should conform to resistance management strategies established for the use area. Consult your Cooperative Extension Service for resistance management strategies and recommended pest management practices for your area.

### Woody Perennials:

Protection in woody perennials is slower than in herbaceous species and a delay of 2 or more weeks should be expected, with longer delays for larger plants. Because of this, make applications to woody perennials well in advance of expected insect activity.

Treatments of this product to media with 30 - 50% or more bark content may confer a shorter period of protection.

### **Foliar and Broadcast Applications**

This product may be applied as a broadcast or foliar application to trees (including non-bearing fruit and nut trees), shrubs, evergreens, flow $ers, foliage\ plants, ground\ covers, interior\ plants capes\ and\ vegetable\ plants\ intended\ for\ resale.$ 

Application Instructions:
Apply this product in sufficient water to provide adequate distribution in the treated area. Use of accurately calibrated equipment normally used for soil application of insecticides is required. to eliminate off-target drift. Check calibration periodically to ensure that equipment is working properly.

When making foliar applications to plants with hard-to-wet foliage such as holly, pine or ivy, the use of a spreader/sticker may increase





Pest	Application Method	Application Rate	Specific Instructions
Adelgids Aphids Japanese beetle (adult) Lacebugs Leaf beetles (including elm and viburnum leaf beetles) Leafhoppers (including glassy- winged sharpshooter) Leafminers Mealybugs Sawfly larvae Thrips† Whiteflies	Foliar	1.6 oz (1 packet) /300 gal of water	Make applications prior to establishment of large pest populations and retreat as necessary.  Applying this product foliarly after a soil application in the same crop may reduce resistance management.
White grub larvae (such as Japanese beetle larvae, chafers, <i>Phyllophaga</i> spp., Asiatic garden beetle and Oriental beetle)	Broadcast	1.6 oz (1 packet)/ 8250 to 11,000 sq ft	Mix the specified amount of this product in sufficient water to uniformly cover the area being treated using at least 2.0 gal of water/1000 sq ft. For insect control, incorporate this product into the upper soil profile by irrigating after the application is made.









	SOIL INJECTION	N AND DRENCH APPLICATIONS	
Application Site	Application Rate	Application Instructions	Pests Controlled
Trees	1.6 oz (1 packet)/24	SOIL INJECTION - Restriction:	Adelgids
(Application to trees already	to 48 inches of cumulative	No soil injection application allowed in	Aphids
heavily infested may not	trunk diameter (DBH)	Nassau or Suffolk counties of New York.	Armored Scale <sup>†</sup>
prevent the eventual loss		GRID SYSTEM: Holes must be spaced on 2.5 ft	Black vine weevil larvae
of the trees due to existing		centers, in a grid pattern, extending to the drip	Eucalyptus Longhorned
pest damage and tree stress.)		line of the tree.	Borers
		CIRCLE SYSTEM: Apply in holes evenly spaced in	Emerald Ash Borer
		circles, (use more than 1 circle dependent upon	Flatheaded Borers
		the size of the tree) beneath the drip line of the	(including bronze birch
		tree extending in from that line.	and alder borers)
		BASAL SYSTEM: Space injection holes evenly	Japanese Beetles
		around the base of the tree trunk no more than	(adults)
		6 to 12 inches out from the base. Mix required	Lacebugs
		dosage in sufficient water to inject an equal	Leaf Beetles (including
		amount of solution in each hole. Maintain a low	elm and viburnum
		pressure and use sufficient solution for distribution	leaf beetles)
		of the liquid into the treatment zone. For insect	Leafhoppers (including
		control, keep the treated area moist for 7 to 10	glassy-winged
		days. Do not use less than 4 holes/ tree.	sharpshooter)
		SOIL DRENCH: Remove plastic or any other	Leafminers
		barrier that will stop solution from reaching the	Mealybugs
		root zone. Uniformly apply around the base of	Pine Tip Moth larvae
		the tree, direct to the root zone as a drench in no	Psyllids
		less than 10.0 gal of water/1000 sq ft.	Royal Palm Bugs
Shrubs	1 .6 oz (1 packet)/24	SOIL INJECTION - Restriction:	Sawfly larvae
	to 48 ft of cumulative	No soil injection application allowed in	Soft Scales
	shrub ht	Nassau or Suffolk counties of New York.	Thrips†
		Mix required dosage in sufficient water to inject an	White grub larvae
		equal amount of solution in each hole. Using a	Whiteflies
		minimum of 4 holes/shrub, apply to individual	
		plants maintaining a low pressure and use sufficient	04/44
	1	l	Cont'd, next page





Application Site	Application Rate	N AND DRENCH APPLICATIONS Application Instructions	Pests Controlled
Shrubs cont'd.	1.6 oz (1 packet)/24	solution for distribution of the liquid into the	
	to 48 ft of cumulative	treatment zone.	
	shrub ht	Keep the treated area moist for 7 to 10 days.	
		SOIL DRENCH: Remove plastic or any other barrier	1
		that will stop solution from reaching the root zone.	
		Uniformly apply around the base of the tree, direct to	
		the root zone as a drench in no less than 10.0 gal	
		of water/ 1000 sq ft.	
Flowers and Ground Cover	1.6 oz. (1 packet)/8250	Apply as a broadcast treatment and incorporate into	
	to 11,000 sq ft	the soil before planting, or apply prior to bloom or	
		after petal fall is complete for established plants. If	
		application is made to established plants, irrigate	
± 0		thoroughly after application.	

<sup>†</sup> Suppression only of these species

POME FRUIT IN AND ON RESIDENTIAL AREAS
Apple, Crabapple, Loquat, Mayhaw, Pear (including Oriental pear) Quince
Restrictions
• Pre-Harvest Interval (PHI): 7 days
• Reapplication Interval: At least 10 days
• Maximum applications per year: 5
• Not permitted for control on pears in California.

Pest	0z/300 Gal	Oz/A‡	Specific Instructions
	of Water		
Aphids (except Woolly apple aphid)	1.6 (1 packet)	2.1	Apply as a foliar spray as needed after petal-fall is complete.
Leafhoppers (including glassy-			Rosy Apple Aphid: Apply prior to leaf rolling caused by the pest.
winged sharpshooter)			Leafhopper: For late season (preharvest) control, apply while most
Leafminer			leafhoppers are in the nymphal stage.
Mealybugs			Leafminer: Make first application as soon as petal-fall is complete for
San Jose Scale			control of first generation, with best results occurring when the
			application is made at the earliest possible time. Cont'd, next page





Oz/300 Gal of Water	Oz/A‡	Specific Instructions
1.6 (1 packet)	2.1	For succeeding generations, best results occur when applications are made early in the adult flight against egg and early instar larvae. If generations are overlapping or severe pressure continues, a second application may be necessary after 10 days. A single application may result in suppression only. This product will not control late stage larvae.  Mealybug: For insect control be sure to have good spray coverage of the trunk and scaffolding limbs or other nesting sites.
	of Water	of Water

<sup>‡</sup> The amount of this product required per acre depends on tree size and volume of foliage. The listed rate per acre is based on a standard of 400 gallons of dilute spray per acre for large trees.

### PECANS IN AND ON RESIDENTIAL AREAS

- Restrictions

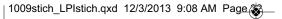
  Not permitted in California unless otherwise directed by state-specific 24(c) labeling.
  Reapplication Interval: At least 10 days

- Maximum applications per year: 3
   Maximum of this product allowed per year: 6.3 oz/A

Pest	Oz/300 Gal of Water	Oz/A‡	Specific Instructions
Yellow pecan aphid Black margined aphid Pecan leaf phylloxera Pecan spittlebug Pecan stem phylloxera	1.6 (1 packet)	2.1	Apply as a foliar spray as pest pressure builds but before infestation is extremely heavy. Two applications at a 10- to 14-day interval may be required to achieve control.  For insect control, thorough and uniform coverage is necessary. Coverage may be improved through the use of an organosilicone-based spray adjuvant.

<sup>†</sup> The amount of this product required per acre depends on tree size and volume of foliage. The listed rate per acre is based on a standard of 400 gallons of dilute spray per acre for large trees.





### **GRAPES ORNAMENTAL USE**

### Restrictions

- Reapplication Interval: At least 14 days
- Maximum of this product allowed per year: 2.0 oz/A

Ornamental Granes In Industrial and Commercial Ruildings and On Residential Areas

Pest	Oz/300 Gal of Water	Oz/A	Specific Instructions
Leafhoppers (including glassy-winged sharpshooter) Mealybugs	1.6 (1 packet)	1.0	Apply as a foliar spray using 200 gal of water/A.



### STORAGE AND DISPOSAL

Do not contaminate water, food, or feed by storage or disposal. **PESTICIDE STORAGE [For product packaged in plastic containers]:** Store in a cool, dry place and in such a manner as to prevent cross contamination with other pesticides, fertilizers, food and feed. Store in original container and out of the reach of children, preferably in a

locked storage area.

PESTICIDE STORAGE [For product packaged in Water-soluble Packaging]: Store in a cool, dry place and in such a manner as to prevent cross contamination with other pesticides, fertilizers, food and feed. Store in original container and out of the reach of children, preferably in a locked storage area. Exposure to moisture or excessive handling of water-soluble packets may cause breakage. **PESTICIDE DISPOSAL:** Wastes resulting from the use of this product may be disposed of on site or at an approved waste disposal facility.

Container Disposal: Wastes resulting from the use of this product may be disposed of on site of at an approved waste disposal facility. Container Disposal: Do not reuse or refill this container.

Outer Packaging: Outer Packaging for this product is secondary packaging to contain either non water soluble plastic bags: Thoroughly rinse any soluble powder residue from pail or box into application equipment; then offer for recycling if available or dispose of in a sanitary landfill.

Non water-soluble plastic bags: Completely empty plastic bags into application equipment, ensure that all product is removed from the bag and then offer for recycling if available or dispose of in a sanitary landfill.

Water-soluble plastic bags: After adding water-soluble plastic bags to the spray tank, allow sufficient time for bags to dissolve before

spraying. There is no container disposal once the bag has been dissolved in the spray tank.

For help with any spill, leak, fire or exposure involving this material, call day or night CHEMTREC – 1-800-424-9300.



### CONDITIONS OF SALE AND LIMITATION OF WARRANTY AND LIABILITY

BEFORE BUYING OR USING THIS PRODUCT, read the entire Directions for Use and the following Conditions of Sale and Limitation of Warranty and Liability. By buying or using this product, the buyer or user accepts the following Conditions of Sale and Limitation of Warranty and Liability, which no employee or agent of LOVELAND PRODUCTS, INC. or the seller is authorized to vary in any way.

Follow the Directions for Use of this product carefully. It is impossible to eliminate all risks inherently associated with the use of this product. Crop or other plant injury, ineffectiveness, or other unintended consequences may result from such risks as weather or crop conditions, mixture with other chemicals not specifically identified in this product's label, or use of this product contrary to the label instructions, all of which are beyond the control of LOVELAND PRODUCTS, INC. and the seller. The buyer or user of this product assumes all such inherent risks

Subject to the foregoing inherent risks, LOVELAND PRODUCTS, INC. warrants that this product conforms to the chemical description on the label and is reasonably fit for the purposes stated in the Directions for Use when the product is used in strict accordance with such Directions for Use under normal conditions of use. EXCEPT AS WARRANTED IN THIS LABEL AND TO THE EXTENT CONSISTENT WITH APPLICABLE LAW, THIS PROD-LICT IS SOLD "AS IS." AND LOVELAND PRODUCTS, INC. MAKES NO OTHER WARRANTY, EXPRESS OR IMPLIED, INCLUDING BUT NOT LIMITED TO MERCHANTABILITY, FITNESS FOR A PARTICULAR PURPOSE, OR ELIGIBILITY OF THIS PRODUCT FOR ANY PARTICULAR TRADE USAGE.

IN THE UNLIKELY EVENT THAT BUYER OR USER BELIEVES THAT LOVELAND PRODUCTS, INC. HAS BREACHED A WARRANTY CONTAINED IN THIS LABEL AND TO THE EXTENT REQUIRED BY APPLICABLE LAW, BUYER OR USER MUST SEND WRITTEN NOTICE OF ITS CLAIM TO THE FOLLOWING ADDRESS: LOVELAND PRODUCTS, INC., ATTENTION: LAW DEPARTMENT, P.O. BOX 1286, GREELEY, CO 80632-1286.

TO THE EXTENT CONSISTENT WITH APPLICABLE LAW, THE BUYER'S OR USER'S EXCLUSIVE REMEDY FOR ANY INJURY, LOSS, OR DAMAGE TO THE EXTENT CONSISTENT WITH APPLICABLE LAW, THE BUYER'S OR USER'S EXCLUSIVE REMEDY FOR ANY INJURY, LOSS, OR DAMAGE RESULTING FROM THE HANDLING OR USE OF THIS PRODUCT, INCLUDING BUT NOT LIMITED TO CLAIMS OF BREACH OF WARRANTY OR CONTRACT, NEGLIGENCE, STRICT LIABILITY, OR OTHER TORTS, SHALL BE LIMITED TO ONE OF THE FOLLOWING, AT THE ELECTION OF LOVELAND PRODUCTS, INC. OR THE SELLER: DIRECT DAMAGES NOT EXCEEDING THE PURCHASE PRICE OF THE PRODUCT OR REPLACEMENT OF THE PRODUCT. TO THE EXTENT CONSISTENT WITH APPLICABLE LAW, LOVELAND PRODUCTS, INC. AND THE SELLER SHALL NOT BE LIABLE TO THE BUYER OR USER OF THIS PRODUCT FOR ANY CONSEQUENTIAL, SPECIAL, OR INDIRECT DAMAGES, OR DAMAGES IN THE NATURE OF A PENALTY.

Actara, Centric, and Platinum are registered trademarks of a Syngenta Group Company.

Admire, Calypso, Leverage, Merit, and Provado are registered trademarks and Trimax is a trademark of Bayer.

Assail is a registered trademark of Nippon Soda Co., Ltd. and Intruder is a registered trademark of Nippon Soda Co., Ltd. and licensed for distribution by E.I. duPont de Nemours & Company.

Bidrin is a registered trademark of AMVAC Chemical Corporation.

Malice is a registered trademark of Loveland Products, Inc



